CITY OF FRANKLIN

ENVIRONMENTAL COMMISSION MEETING Wednesday, June 22, 2022 – 7:00 P.M. FRANKLIN CITY HALL COUNCIL CHAMBERS 9229 West Loomis Road, Franklin, Wisconsin

AGENDA

I. CALL TO ORDER AND ROLL CALL

II. CITIZEN COMMENT

III. APPROVAL OF MINUTES

A. Minutes of the regular meeting of May 25, 2022

IV. UNFINISHED BUSINESS

- B. Review of articles for the City of Franklin Newsletter.
- C. Environmental Commission participation in City of Franklin Unified Development Ordinance (UDO) Task Force, to provide assistance in revisions to the Natural Resource Protection Standards and other elements of the City of Franklin UDO.
- D. Funding for Environmental Commission activities.

V. NEW BUSINESS

- A. Environmental Commission involvement in Franklin Night Out 2022, August 1.
- B. Request by City of Franklin resident Jeremy Stimpson to consider City of Franklin participation in regional Solar Group Buy program.
- C. Future cleanup event with Root-Pike WIN (Watershed Initiative Network), a 501(c)(3) non-profit organization, Southeastern Wisconsin Invasive Species Consortium, a 501(c)(3) organization, and other community organizations.
- D. Common Council referral of "No Mow May" to the Environmental Commission for research and recommendation back to Common Council.
- E. Creation of citizen volunteer support group to assist in invasive control projects, park and municipal property beautification and other such projects as directed by Environmental Commission.
- F. Discuss modifications to Chapter 80 Article 2 re: clean up of pet waste on property other than the pet owners.
- G. Discussion of stormwater outfall issue in Wehr Nature Center.

Environmental Commission Agenda June 22, 2022 Page 2

VI. SCHEDULE NEXT MEETING

A. July 27, 2022

VII. ADJOURNMENT

Notice is given that a majority of the Common Council may attend this meeting to gather information about an Agenda item over which they have decision making responsibility. This may constitute a meeting of the Council per *State ex rel. Badke v. Greendale Village Board*, even though the Common Council will not take formal action at this meeting.

Notice is given that upon reasonable notice, efforts will be made to accommodate the needs of disabled individuals through appropriate aids and services. For additional information, please contact the Franklin City Clerk's office at (414) 425-7500.

CITY OF FRANKLIN ENVIRONMENTAL COMMISSION MEETING MINUTES May 25, 2022

unapproved

CALL TO ORDER & ROLL CALL	I.	Chair Linda Horn called the May 25, 2022 regular meeting of the Environmental Commission to order at 7:01 p.m. in the Common Council Chambers, Franklin City Hall, 9229 West Loomis Road, Franklin, Wisconsin.
		On roll call, the following were in attendance: Chair Linda Horn, Vice Chair Jamie Groark, Commissioners James Cieslak and Sudarshan Sharma. Excused was Alderman John Nelson. Absent was Commissioner Tom Niemiec. Also present was Associate Planner Marion Ecks.
CITIZEN COMMENT	۱۱.	The citizen comment period opened at 7:07 p.m. and closed at 7:07 p.m No Citizens present.
APPROVAL OF MINUTES	Ш.	
Minutes of the regular meeting of April 27, 2022.	A.	Commissioner Cieslak moved and Commissioner Sharma seconded a motion to approve the minutes of the regular meeting held April 27, 2022. On voice vote, all voted 'aye'. Motion carried (4-0-2).
UNFINISHED BUSINESS	IV.	
Environmental Commission involvement in Arbor Day 2022 event (May 7, 2022).	A.	Drawing for garden plants. Winner has delayed ordering to next spring. More shrubs for Arbor Day next year to promote Buckthorn removal. Discussion only. No action taken.
Review of articles for the City of Franklin Newsletter.	В.	Buckthorn survey and photo from Arbor Day to post to Website. Discussion only. No action taken.
Environmental Commission participation in City of Franklin Unified Development Ordinance (UDO) Task Force, to provide assistance in revisions to the Natural Resource Protection Standards and other elements of the City of Franklin UDO.	C.	Draft chapter of zoning. Additional public hearings will be forthcoming as revision gets closer to finalization. Discussion only. No action taken.
Funding for Environmental Commission activities.	D.	High priority– saplings- garden giveaway- seed giveawayMedium/High– refreshments

- graphics for t-shirts for

- community events

- gift cards for speakers
- pre-planned garden
- seed packets
- ?? cleaning
- tablets to remain paperless

Planner Ecks will take to finance department with recommendations. Discussion only. No action taken.

NEW BUSINESS

Election of Officers: Chairman, Vice-Chairman and Chairman's appointment of the Secretary.

Request by City of Franklin resident Jeremy Stimpson to consider City of Franklin participation in regional Solar Group Buy program.

Future cleanup events and workshops with Root-Pike WIN (Watershed Initiative Network), a 501(c)(3) nonprofit organization, Southeastern Wisconsin Invasive Species Consortium, a 501(c)(3) non-profit organization, and other community organizations.

2021 Water Quality Report.

Common Council referral of "No Mow May" to the Environmental Commission for research and recommendation back to the Common Council.

SCHEDULE NEXT MEETING

۷.

Α.

Low

Vice Chair Groark nominated Linda Horn to Chair. Seconded by Commissioner Cieslak. On voice vote, all voted 'aye'. Motion carried (4-0-2).

Vice Chair Groark nominated Commission Cieslak to Vice Chair. Seconded by Commissioner Sharma. On voice note, all voted 'aye'. Motion carried (4-0-2).

Chair Horn appointed Commissioner Groark to Secretary

- B. Discussion only. No action taken.
- C. 1. May 28th Grobschmidt Park clean-up
 2. June 25th O.C.S.D. and Root Pike WIN at Forest Ridge Elementary.
 2. National Night Out August 1st from Cr00 0:00 an at

3. National Night Out August 1^{st} from 6:00 - 9:00 pm at the Franklin Public Library.

Discussion only. No action taken.

- **D.** Discussion only. No action taken.
- **E.** Find more research on benefits vs negatives. Discussion only. No action taken.

VI. A. June 22, 2022

ADJOURNMENT

Notice is given that upon reasonable notice, efforts will be made to accommodate the needs of disabled individuals through appropriate aids and services. For additional information, please contact the Franklin City Clerk's office at (414) 425-7500

VII.

Commissioner Cieslak moved and Vice Chair Groark seconded to adjourn the Environmental Commission Α. meeting on May 25, 2022 at 8:09 pm. On voice vote, all voted 'aye'. Motion carried (4-0-2).

Environmental Co	mmission Budget Wor	ksheet					14-Jun-22
Category	ltem	Amount	Quantity	Total	Priority	Year	Comments
Events	Saplings			DPW Budget	High	2023	Arbor Day
Events	Garden giveaways	\$150	2	\$300	High	2023	Night Out
Events	Seed giveaways	\$400	1	\$400	High	2023	
Events	Refreshments	\$250	1	\$250	Medium	2023	
Events	Gift Cards	\$100	1	\$100	Medium	2023	for speakers
Materials	Printing - Color	\$0	1000	\$439	High	2023	Event Handouts
Materials	Printing - B/W	\$0	500	\$4	Existing	2023	Packets (20Px12x3)
	Printing - Color	\$0	250	\$110	Existing	2023	
Materials	Tablet Devices	\$150	7	\$1,050	Medium	2023	for meeting materials
Program		Native Habitat Resto	ration Project				
	Preplanned Garden	\$140	2	\$280	Low	2023	
	Seed packets	\$400	1	\$400	Low	2023	Public/City Park
	Site clearing	\$300	1	\$300	Low	2023	Depends on site
Events		T-Shirts for Commiss	ion/Staff				
	Art / Setup	\$50	1	\$50	Medium	2023	*Commissioners OK
	Shirt	\$12	10	\$120	Medium	2023	with paying individual
				\$0			shirt cost
				\$0			
				\$0			
				\$0			
				\$0			
				\$0			
				\$0			
				\$0			
				\$0			
				\$0			
				\$0		Without tablets:	\$2,753
						Grand Total	
		Categories					
Event	Program	Maintenance	Equipment			\$3,803	
Staff	Materials						

City of Franklin, WI Thursday, June 16, 2022

Chapter 80. Animals

Article II. Dogs, Tiny Horses and Cats

[Adopted 8-5-1997 by Ord. No. 97-1461 as Sec. 13.11 of the 1997 Code]

§ 80-4. Definitions.

As used in this article, the following terms shall have the meanings indicated:

AT-LARGE

To be off the premises of the owner. A dog or cat shall not be considered at-large if:

- A. It is attached to a leash of sufficient strength to restrain such dog or cat and not more than 12 feet in length, provided that such leash is held by a person competent to control such dog or cat.
- B. It is properly restrained within a motor vehicle or trailer.
- C. It is upon property approved or licensed by the City for a use allowing such animals to be atlarge under conditions as may be set forth under such license or approval, such as a dog park, a dog day-care establishment, a kennel, or the like; or it is upon private residential-use property premises with the consent of the owner or tenant of such premises. [Amended 4-7-2009 by Ord. No. 2009-1970]

CAT

All the domesticated members of the feline family.

DOG

All domesticated members of the canis family, male or female.

OWNER

Any person owning, harboring or keeping a dog, tiny horse or cat. The occupant of any premises on which a dog, tiny horse or cat remains or to which it customarily returns daily for a period of seven days is presumed to be harboring or keeping a dog, tiny horse or cat within the meaning of this definition.

TINY HORSE

Any horse weighing less than 200 pounds at maturity.

VICIOUS

A dog, tiny horse or cat which suddenly assaults or attacks a person while such person is walking or riding on any street, highway or alley or within any other public areas within the city. It shall also mean a dog, tiny horse or cat with a propensity to attack or bite persons, whether such persons are on public or private property when such propensity is known or ought reasonably to be known to the owner.

§ 80-5. License required.

A. All dogs, tiny horses and cats shall be properly licensed. Every person residing in the City who owns a dog, tiny horse or cat which is five months of age on January 1, or five months of age within the license year, shall apply annually for a license. The license applicant for a dog or tiny horse must make application by the last day of March each year and pay an annual license fee as provided in Chapter **169**, Licenses and Permits. The license applicant for a cat must make application by the last day of February each year and pay an annual license fee as provided in Chapter **169**. Any late application fee for dogs, cats or tiny horses shall be assessed a late charge in addition to the license fee.

[Amended 10-5-2004 by Ord. No. 2004-1817; 11-18-2008 by Ord. No. 2008-1959^[1]] [1] *Editor's Note: This ordinance also provided that it shall take effect 1-1-2009.*

B. No license shall be issued for any dog or cat unless the applicant presents a current certificate of rabies vaccination as provided in § 95.21, Wis. Stats.

§ 80-6. State regulations.

Ch. **174**, Wis. Stats., pertaining to the licensing of dogs, is made a part of this article by reference.

§ 80-7. Dogs, tiny horses or cats at-large.

No owner of any dog, tiny horse or cat shall permit or suffer such animal to be at-large. Any dog, tiny horse or cat found at-large shall be deemed to be so at the permission or at the sufferance of its owner.

§ 80-8. Setting at-large.

No person except the owner of a dog, tiny horse or cat or his or her agent shall open any door or gate or any private premises or otherwise entice or enable any dog, tiny horse or cat to leave any private premises for the purpose or with the result of setting such dog, tiny horse or cat at-large.

§ 80-9. Keeping of vicious or barking dogs.

- A. No person shall knowingly keep, own or harbor any vicious dog or any dog which frequently or habitually barks, yelps or howls.
- B. Whenever any dog has been found, when unprovoked, to inflict bodily harm on a person or domesticated animal on public property, the dog shall on the first occasion be deemed a "dangerous dog." The owner of a dangerous dog shall comply with the following requirements in order to keep the animal within the City of Franklin: [Amended 3-20-2012 by Ord. No. 2012-2070]
 - (1) All dangerous dogs shall be kept or harbored in a visibly fenced yard or securely leashed or chained to an immovable object when outside of the home.
 - (2) All dangerous dogs shall be on a leash no longer than 10 feet and muzzled in a humane manner while at large.
 - (3) If a dangerous dog is kept in an apartment or condominium, it must be leashed and muzzled when outside the dwelling unit and on common or shared grounds.
- C. Whenever any dog has been found, when unprovoked, to inflict bodily harm on a person or domesticated animal on public or private property on or in two or more separate occasions or incidents, or has a propensity to bite or attack persons on public or private property, said dog shall be deemed a "vicious dog." The owner of a vicious dog shall comply with one of the following

directives within 72 hours after service of a written order by the City Health Officer or a police officer:

[Added 3-20-2012 by Ord. No. 2012-2070^[2]; amended 2-15-2022 by Ord. No. 2022-2498]

- (1) The vicious dog shall be removed from the City of Franklin; or
- (2) The vicious dog shall be euthanized by its owner. If the Franklin Police Department has issued a ten-day quarantine order for the vicious dog, the owner shall not euthanize the vicious dog until 10 days after the found last occasion or incident upon which the order was based; or
- (3) The vicious dog shall remain within the owner's premises. The premises shall plainly display at all points of entrance a warning as to the vicious nature of the dog. If the premises support a single or two-family home or condominium, the enclosure shall be a visible fence. If the premises support an apartment or condominium structure, all doors shall display a vicious dog warning and the dog shall not leave the apartment building or condominium unit except on a leash no longer than 10 feet and muzzled in humane manner while at large.
- [2] Editor's Note: This ordinance also provided for the redesignation of former Subsection C as Subsection D.
- D. Whenever it shall be found, upon the complaint of any person residing within the city and upon investigation and verification by the Police Department, that any dog habitually barks, howls, yelps or in any other way disturbs the peace, such dog shall be removed from the city by the owner or keeper within 72 hours after service of written notice by the Police Department. In case of failure to do so, each day of such failure will constitute a separate offense. [Amended 3-20-2012 by Ord. No. 2012-2070]
- [1] Editor's Note: See § **178-5**, Public nuisances affecting peace and safety.

§ 80-10. Manner of keeping dogs or tiny horses.

All pens, kennels or other structures wherein any dog or tiny horse is kept shall be of such construction so as to be easily cleaned and kept in good repair and shall be maintained in such a manner as not to cause or create a health hazard.

§ 80-11. Injury to property by dogs, tiny horses or cats.

- A. No person shall permit a dog or tiny horse to go upon any public area or upon private lands or premises without the permission of the owner of the lands or premises and break, bruise, tear up, crush or injure any lawn, plant, tree, shrub or garden or any other object upon such public or private lands and premises or to defecate thereon.
- B. Any person governing and accompanying a dog or cat off the premises of its owner, including its owner, shall carry a waste deposit receptacle and a hand shovel or other reasonably similar device and shall utilize the same to immediately remove any feces deposited by such animal on any public or private premises and shall dispose of the same in any method allowable by law at the consenting owner's or such person's residence. Compliance with the requirements of this subsection shall not constitute a defense to or in any way absolve any person from any liability or penalty resulting from a violation of Subsection A above.

§ 80-12. Impounding; repossession or disposal of dogs or cats.

A. Every police officer, Sanitary Inspector or humane officer finding a dog or cat at-large shall seize such dog or cat and impound it in the place provided by the Wisconsin Humane Society.

- B. The possession of any licensed dogs or cats so seized or impounded may be obtained by the owner upon payment of the daily boarding fee to the Wisconsin Humane Society for keeping such dog or cat for each day or fraction thereof during which the dog or cat has been impounded. The possession of an unlicensed dog or cat may be obtained by the owner after obtaining a license and paying the fee provided herein. If any dog or cat that has been impounded for seven days has not been reclaimed by its owner, such dog or cat may be disposed of by the Wisconsin Humane Society in the most humane manner.^[1]
 - [1] Editor's Note: Amended at time of adoption of Code (see Ch. 1, General Provisions, Art. I).

§ 80-13. Limiting number of dogs.

- A. No person residing within the City shall keep more than two dogs, cats or tiny horses on the premises occupied by him or her, with the exception of a litter, which may be kept for not more than six months from birth and with the exception hereinafter provided in Subsection **B**. Persons having more than the prescribed number of animals at the time this article became effective shall be permitted to keep them, but may not replace them when they are disposed of.
- B. Authority to keep up to 10 dogs shall be by permit. The applicant for such permit must meet the following conditions:
 - (1) The applicant is a resident of the city.
 - (2) The dogs are to be housed on the applicant's premises containing 10 or more acres of land.
 - (3) The dogs are to be properly housed and kept completely fenced in not less than 500 feet from the nearest dwelling, except the applicant's dwelling, and not less than 200 feet from lot lines.
 - (4) All dogs shall be properly licensed. The applicant for permit must file by June 1 each year and pay an annual permit fee as specified in Chapter 169, Licenses and Permits. The permit shall be for one year; the date of issuance shall be January 1, with the date of expiration being December 31 following.^[1]
 - [1] Editor's Note: Amended at time of adoption of Code (see Ch. 1, General Provisions, Art. I).

§ 80-14. Prohibiting injury by dogs.

- A. No dog shall bite, injure or cause injury to a person, livestock, other animal or property. The owner or keeper of such dog which bites, injures or causes such injury shall be responsible for the bite or injury regardless of whether the owner or keeper knew or should have known that the dog would bite or cause injury.
- B. Instead of or in addition to the penalties provided for in § 80-9, the owner or keeper of a dog which violates this section shall be subject to the penalties as provided in Chapter 1, General Provisions, § 1-19.

§ 80-15. Violations and penalties.

In addition to the suspension or revocation of any license or permit granted under this article, any person who shall violate any provision of this article shall be subject to a penalty as provided in Chapter 1, General Provisions, § 1-19.

Peer

No Mow May lawns have higher pollinator richness and abundances: An engaged community provides floral resources for pollinators

Israel Del Toro¹ and Relena R. Ribbons²

¹Biology, Lawrence University, Appleton, WI, United States of America

² Geosciences, Lawrence University, Appleton, WI, United States of America

ABSTRACT

No Mow May is a community science initiative popularized in recent years that encourages property owners to limit their lawn mowing practices during the month of May. The goal of No Mow May is to provide early season foraging resources for pollinators that emerge in the spring, especially in urban landscapes when few floral resources are available. We worked with the city council of Appleton, Wisconsin, USA. to allow No Mow May to take place in May 2020. Four hundred and thirtyfive property owners registered for No Mow May in Appleton. We measured floral and bee richness and abundance in the yards of a subset of homes (N = 20) located near regularly mowed urban parks (N = 15) at the end of the month. We found that homes that participated in No Mow May had more diverse and abundant flora than regularly mowed green spaces throughout the city. No Mow May homes had three times higher bee richness and five times higher bee abundances than frequently mowed greenspaces. Using generalized linear models, we found that the best predictor of bee richness was the size of the designated unmowed area, and the best predictors of bee abundances were the size of the unmowed area as well as floral richness. While our findings cannot conclusively attribute increases in bee abundances and richness to the No Mow May efforts, our data does show that bee pollinators make use of no mow spaces as key floral resources during early spring in the upper midwestern United States. A post-No Mow May survey revealed that the participants were keen to increase native floral resources in their yards, increase native bee nesting habitat, reduce mowing intensities, and limit herbicide, pesticide, and fertilizer applications to their lawns. The No Mow May initiative educated an engaged community on best practices to improve the conservation of urban pollinators in future years.

Subjects Biodiversity, Conservation Biology, Ecology, Entomology, Coupled Natural and Human Systems

Keywords Urban biodiversity, Native bees, Lawn management, Bee biodiversity, Citizen science, Urban ecology

INTRODUCTION

As landscapes become increasingly urbanized, biodiversity is threatened by land use modifications, a changing climate, and poor management practices (*Elmqvist, Zipperer* & *Güneralp, 2016*). A notable component of the urban landscape in the United States is

Submitted 26 June 2020 Accepted 2 September 2020 Published 22 September 2020

Corresponding author Israel Del Toro, israel.deltoro@lawrence.edu, israedt@gmail.com

Academic editor Brock Harpur

Additional Information and Declarations can be found on page 12

DOI 10.7717/peerj.10021

Copyright 2020 Del Toro and Ribbons

Distributed under Creative Commons CC-BY 4.0

OPEN ACCESS

a monoculture lawn that is heavily manicured with frequent mowing, and chemically managed. In Wisconsin many lawns are typically seeded with fine fescue or Kentucky bluegrass and in the United States managed lawns account for a land surface area greater than any cultivated crop (*Milesi et al., 2005*). In order to protect as much biodiversity as possible, urban landscapes must be a careful balance of natural habitats, managed urban greenspaces (often consisting of large lawn areas), and functional urban spaces (i.e., spaces that can provide recreational services while maintaining healthy ecosystems) that can accommodate many species (*Shochat et al., 2010*). These urban areas can also be essential for protecting the hundreds of native bee species through supplementing foraging resources for both native and non-native species that provide ecosystem services.

Insects play a large role in a variety of critical ecosystem services that shape and maintain natural and urban landscapes (*IPBES*, 2016), and there is increasing recognition that their conservation is vital in light of trends of global insect declines. These ecosystem services include provisioning, cultural, supporting, and regulating services ranging from nutrient cycling to pollination (*Prather et al.*, 2013; *Noriega et al.*, 2018). One functional group of interest for protection are native pollinators which are integral to sustaining agricultural food systems (*IPBES*, 2016) and may play important functional roles in urban settings (*Hall et al.*, 2017). Urban and suburban landscapes have the potential to protect and enhance wild bee diversity and abundances (*Pardee & Philpott*, 2014; *Baldock et al.*, 2015; *Baldock et al.*, 2020) via careful policy development (*Hall & Steiner*, 2019) and promotion of pollinator friendly behaviors among the urban public (*Hall et al.*, 2017; *Zattara & Aizen*, 2019; *Cardoso et al.*, 2020).

The state of Wisconsin lists nearly 500 species of native bees (*Wolf & Ascher, 2008*). In the city of Appleton, we have previously documented 89 species of wild bees in urban green spaces and suburban nature reserves (Anderson et al., 2017–2018, unpublished data). Some of these are early emerging species, coming out of winter hibernation between late April and early June, as temperatures go above freezing and daylength increases in Northeast Wisconsin. During this time, there may be limited forage available, especially in fairly homogenous mowed urban lawn environments, where herbaceous vegetation is not given enough time to flower. The flora in these lawn areas may provide abundant forage for urban wild bees (*MacIvor, Cabral & Packer, 2014*).

The displacement of native wildflower and tree forage by lawns has removed a vital early season nectar and pollen resource for many pollinators, including bees. One initiative that was popularized in the United Kingdom through the organization *Plantlife (2020)*, aimed at allowing flowers to bloom in lawns throughout the month of May to provide the floral nectar needed for pollinators. This initiative has been dubbed "No Mow May" and led researchers to follow up with an "Every Flower Counts" community initiative to document which flowers were common to their blooming lawns. Additionally, previous work has shown that reducing mowing intensity will have positive impacts on urban bee abundance and diversity (*Lerman et al., 2018, Wastian et al. 2016*) but it remains unclear how generalizable these results are. Other initiatives that promote the creation of bee habitat in urban landscapes include the "Lawns to Legumes" project Minnesota

(https://bwsr.state.mn.us/l2l) and the Xerces Society's and National Pollinator Network's "Million Pollinator Garden Project" (http://millionpollinatorgardens.org/). These national efforts are also complemented by more localized efforts with similar pollinator protection project like the "Appleton Pollinator Project" (http://www.BYOBEEZ.org).

The goal of No Mow May in Appleton, Wisconsin was to increase the floral forage resources critical for early emerging pollinator species. A second goal of this initiative was the outreach and education regarding the protection of native wild pollinators in urban and suburban settings. Our main objective was to test whether not mowing during the month of May had an effect on bee richness and abundances in the city of Appleton WI, USA. We did this by comparing bee richness and abundances in No Mow May participant's lawns, relative to regularly mowed parks in the city. We also aimed to document the diversity of floral resources in both the mowed parks and the unmowed lawns as these are likely the resources that bee pollinators are using in urban yards. Our final objective was to document community perspectives after participating in the No Mow May initiative to see how landowners plan to manage lawns in the future and enhance pollinator friendly practices.

MATERIALS & METHODS

Study area

Appleton, Wisconsin is located at the transition zone between Northcentral Hardwood Forests and Central Wisconsin Till (Environmental Protections Agency Ecoregion Level III) within the upper Midwestern United States. The city has a population of 74,098 with upwards of 30,000 households (US Census estimates July 2019). The average low temperature in Appleton for the month of May was 1.4 °C and the average high was 12.1 °C (National Weather Service). We selected 20 homes in five neighborhoods of the city of Appleton (presented as Fig. 1) to sample bee richness and abundance during the final week of No Mow May (May 25 to May 30, 2020), with the help of eight volunteers. Homes were selected based on being unmowed through the entire month, and their proximity (within 1 km) to the focal parks where bee diversity was also evaluated. Whenever possible, homes were separated by at least 100 m to reduce the likelihood of resampling individual bees at multiple homes.

The No Mow May initiative in the city of Appleton consisted of 435 registered participants (Fig. 1), or \sim 1.5% of Appleton residences. There was also participation in the city by many unregistered participants, but we were not able to quantify what percentage of the city did not register yet still participated in No Mow May. Of the 435 registered participants, 130 responded to the post-No Mow May survey, a \sim 30% response rate. At the subset of 20 homes the mean unmowed area was 195 sq. meters, ranging from 91 sq. meters to 446 sq. meters.

Working with city government and the community

The No Mow May efforts in the city of Appleton WI USA (Fig. 1) required the approval and close collaboration with the city government and city residents. The city has strict guidelines on lawn care practices including a residential 20 cm (8 inch) allowed maximum lawn

Peer

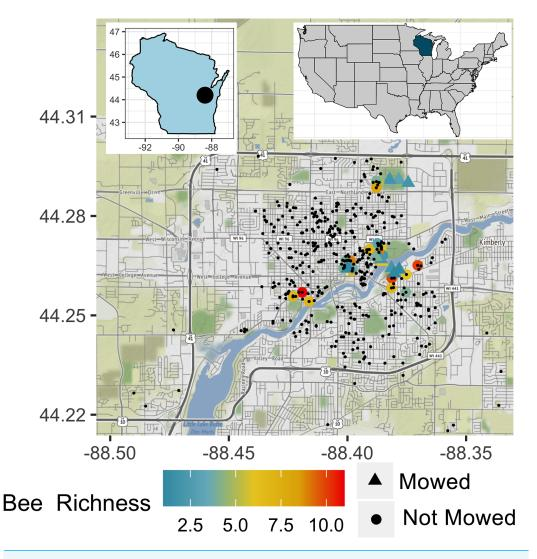


 Figure 1
 Map of the study area. Map of the city of Appleton showing participating homes in No Mow

 May (black points) created in ggmap (*Kahle & Wickham, 2013*). Color points indicate lawns and colored triangles show green spaces where bee diversity and abundance were recorded. Insets show the location of Appleton in the state of Wisconsin and a national map of states with Wisconsin colored in.

 Full-size IDOI: 10.7717/peerj.10021/fig-1

height in residential properties and 31 cm (12 inch) maximum lawn height in commercial properties. Local government officials petitioned the city to waive the ordinance for the month of May 2020. After multiple meetings, discussion with city officials, and a vote in the city common council the resolution was approved in April 2020. Community members of the city of Appleton were asked to register their homes as participants of No Mow May via an online form. A local pollinator advocacy group, The Pollenablers Fox Cities, worked on outreach and education to inform the community of Appleton of the agreed upon rules and regulations of the No Mow May initiative via instructional videos, social media, and printed materials. Many of these materials can be found on the Appleton Pollinator Project website (http://www.BYOBEEZ.org).

Data collection

We used standardized timed sweep netting as our method of bee collection. At each home we measured the area designated by the resident as a unmowed area and standardized our sampling based on square meters. For each sampling location, we standardized sampling by dedicating one-person hour of sampling per 200 square meters of unmowed area. Sampling was completed only during fair weathered days when air temperatures ranged from 21 °C to 27 °C, mostly sunny and clear skies and low wind speeds <8 kph (there was one day of rain which prohibited sampling). As we netted suspected bee specimens, the bees were moved into storage mason jars. Collected bees were identified in the field using a well-established and verified reference collection for the city of Appleton (obtained from (Anderson et al., 2017-2018, unpublished data)), then released once the sampling period was concluded at each site. Unknown specimens were stored in 70% ETOH, and taken to the laboratory for subsequent identification using various keys and regional lists (*Wolf & Ascher, 2008; Williams et al., 2014; Wilson & Carril, 2015; Gibbs et al., 2017*).

At each home we compiled a flowering vegetation species list, and measured percent cover in five 1-square meter plots of herbaceous vegetation relative to lawn grasses or bare ground. We selected the vegetation plot locations randomly after gridding the total lawn area and using random number generators to designate percent cover plot locations within that grid. For subsequent analyses we used the mean of these five vegetation assessments as a predictor of bee richness and abundance. Plants were identified to species through personal knowledge and using University of Wisconsin herbarium keys (University of Wisconsin Herbarium, 2020) where necessary. We also sampled 15 mowed areas in the city of Appleton, intended to serve as a standardized mowed plot comparison for lawns. The city of Appleton manages these parks by mowing every 5 to 7 days, applying vinegar-based solution as an herbicide and unspecified fertilizers. Individual lawns that were regularly mowed would be a useful comparison, but given the opt-in nature of this experiment, individuals who did not express interest in the program (regardless of ability to participate) were not numerous enough to serve as a sufficient standardized control. At each park we sampled 150 square meters for a total duration of 45 min to remain consistent with our sampling methods of residential yards. All park plots were a minimum of 100 m apart from each other to help reduce the probability of recapturing bee specimens in multiple plots. We acknowledge that for some of the larger species, foraging ranges exceed 100 m and every effort was made to avoid resampling and recapturing sampled individuals. While park plots and lawns do have distinctive differences in function and use, we used parks due to logistics of acquiring approval for sampling and the consistency of lawn care practices applied to all parks throughout the city.

Post no mow may survey

Immediately after completing the month of May sampling, we surveyed all 435 registered participants regarding their perceptions of the results of No Mow May and how their lawn care practices might change, and 130 of the participants responded. We asked participants about perceptions of pollinators and flowers in their yards: (1) Did you see pollinators in your yard this year? and (2) Did you see more flowers in your yard this year? We also

Name	Common Name	Percent of homes present	Percent of parks present
Taraxacum officinale	Dandelions	100%	73%
Viola papilionacea	Violet	95%	20%
Trifolium repens	White Clover	80%	60%
Glechoma hederacea	Creeping Charlie	75%	13%
Capsella bursa-pastoris	Shepherd's Purse	75%	40%
Plantago major	Plantain	70%	53%
Cirsium arvense	Canada Thistle	30%	7%

 Table 1
 List of the most common flowering plants in home and park lawns.

asked participants how their mowing habits might change as a result of No Mow May and offered a checklist of things they could do in their yards to help local pollinators. The Lawrence University Institutional Review Board (IRB: 5_10Del Toro) approved this questionnaire and all responses were kept fully anonymous and confidential. No identifying or demographic information was collected. Informed consent was obtained from participants and IRB details were shared with participants when they completed the online form.

Data analyses

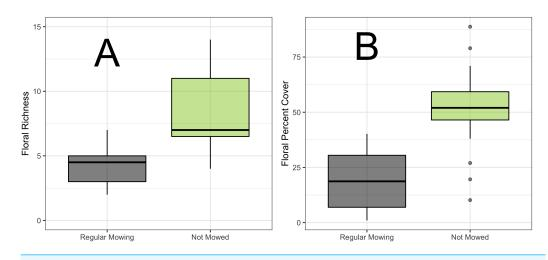
All analyses and plots were completed using the R statistical software v. 4.0.0, "Arbor Day" (*R Development Core Team R, 2014*). We compared the medians of observed bee richness (the total number of species present in a given site) and abundance in mowed and unmowed lawns using a Kruskal Wallis comparison of means. We used this non-parametric alternative due to relatively low sample sizes and variation in the normality of the data. We then used floral richness, percent cover of herbaceous flowering vegetation, and size of the sampling area as predictors of bee richness and abundance in a generalized linear model (glm) assuming a Poisson family distribution, which is required for count data. The glm was simplified using step-wise variable selection using the function "stepAIC" in the MASS package (*Venables & Ripley, 2002*), based on the Akaike Information Criterion (AIC).

RESULTS

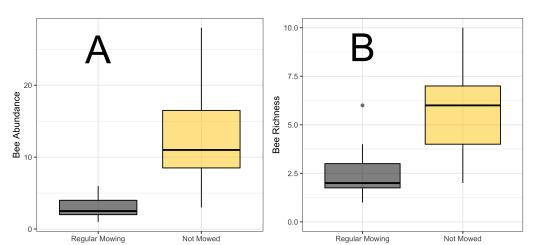
Floral and bee diversity

The most common and abundant floral resources in lawns and greenspaces are reported in Table 1, with *Taraxacum officinale*, the common dandelion, present in all home lawns and at 73% of urban park lawns, making it the most abundant plant and floral resource in lawns (Table 1). Floral richness and abundance were higher in unmowed lawns relative to mowed greenspaces (Kruskal-Wallis chi-squared = 14.49, df = 1, p = 0.0001 for Richness, Kruskal-Wallis chi-squared = 16.82, df = 1, p = 0.000004 for floral density). Mowed Areas had 36% fewer plant species and 34% lower flower density than not mowed areas (Fig. 2). The complete floral species list can be found in the supplementary material.

We collected a total of 321 bees, consisting of 33 bee species, during the week of intensive sampling. The five most abundant species were *Lasioglossum cressoni*, *Hoplitis pilosifrons*,







Full-size 🖾 DOI: 10.7717/peerj.10021/fig-2

Figure 3 Boxplot of bee abundance and richness. Boxplot showing higher median bee abundance (A) and richness (B) in No Mow May lawns (n = 20) relative to regularly mowed areas (n = 15). Full-size \cong DOI: 10.7717/peerj.10021/fig-3

Melissodes bimaculatus, Apis mellifera, and *Bombus impatiens* which accounted for 65% of all observed individuals. Bee abundances and richness were higher in unmowed lawns relative to the regularly mowed green spaces (Kruskal-Wallis chi-squared = 19.72, df = 1, p = 0.00000006 for bee abundance and Kruskal-Wallis chi-squared = 16.69, df = 1, p = 0.00004 for bee richness). Median bee abundances were nearly five times higher and bee richness was three times higher in unmowed lawns relative to regularly mowed plots (Fig. 3, Table 2).

Generalized linear model results show that bee abundance is best predicted by the additive effects of total area that remained unmowed and the floral richness at each lawn (AIC of reduced model = 199.51, Null Deviance = 170 on 31 Degrees of Freedom.

Family	Species	Count in mowed sites	Count in unmowed sites
Andrenidae	Andrena crataegi	4	8
	Andrena cressoni	3	8
	Andrena miranda	0	6
	Andrena wilkella	0	1
Apidae	Apis mellifera	1	17
	Bombus impatiens	2	15
	Bombus rufocinctus	0	1
	Bombus vagans	1	6
	Ceratina calcarata	0	4
	Melissodes bimaculatus	3	16
	Melissodes denticulatus	2	0
	Melissodes desponsus	0	1
	Melissodes druinellus	2	1
	Melissodes rustica	1	1
	Nomada cressoni	0	7
Halictidae	Agapostemon virescens	3	7
	Augochlorella aurata	0	3
	Augochlorella pura	2	5
	Halictus ligatus	0	6
	Halictus rubicundus	0	1
	Hoplitis pilosifrons	12	22
	Hylaeus modestus	0	2
	Hylaeus mesillae	0	3
	Lasioglossum coriaceum	1	4
	Lasioglossum cressonii	22	98
	Lasioglossum laevissimum	1	5
	Lasioglossum pilosum	0	1
	Lasioglossum zephyrum	1	2
	Sphecodes cressoni	1	1
	Sphecodes dichrous	0	1
Megachilidae	Anthidium manicatum	0	1
	Megachile campanulae	1	0
	Osmia pumila	0	4

 Table 2
 List of bee species and abundances collected in this study.

However, bee richness was only best predicted by the effect of the total area that was not mowed (AIC of the reduced model = 144.69, Null Deviance = 56.48 on 32 Degrees of Freedom). The full stepwise model summary is available in the supplementary material. Floral density, while significantly higher in unmowed lawns, did not have a significant effect on bee abundance or richness.

Post-no mow may survey results

Based on the two perception questions that we asked participants (1) Did you see pollinators in your yard this year? and (2) Did you see more flowers in your yard this year? About 60% of respondents noticed a few more or a lot more pollinators and flowers in their lawns this year, and about 20% noticed no change or fewer pollinators and flowers than normal in their yards during the month of May.

We also asked participants how they might modify their lawn management practices. 77% of respondents pledged to reduce or eliminate the use of chemical herbicides or pesticides in their lawns, 62% pledged to reduce or eliminate the use of chemical fertilizers in their lawns, 57% planned to increase native pollinator habitat in their yards and lawns, and 48% planned to plant native floral resources as forage for pollinators. Eighty seven percent of participants said they would participate in No Mow May again in future years.

DISCUSSION

Urban environments can provide opportunities for promoting floral resources for pollinator conservation, which are especially important for early emerging bee species during a time of year when food resources may be scarce. Our findings are consistent with *Lerman & Milam (2016)* who documented bee abundance in suburban landscapes in Western Massachusetts and suggested that spontaneous lawn flowers offer supplemental floral resources that can support pollinators. Lawns can provide important food sources that promote healthy pollinator populations in urban ecosystems, if managed intentionally. The data we provide here adds to the growing body of literature that urbanized landscapes can provide sufficient forage for wild bees and enhance bee diversity and abundances (*Fetridge, Ascher & Langellotto, 2008; Pardee & Philpott, 2014; Lowenstein, Matteson & Minor, 2015; Hall et al., 2017; Baldock et al., 2019*). We suspect that as more floral resources become available towards the end of spring and into summer, wild urban bees will transition to using additional foraging resources which may not be common species in traditional lawn or grassy areas, however this pattern remains to be documented.

No Mow May lawns have a fivefold higher bee abundance and threefold higher bee species richness compared with regularly mowed areas. This is the first study, to our knowledge, to document the specific observed effects of No Mow May practices on bee abundances and richness. Previous studies have detailed that different mowing practices will impact the diversity and abundances of insects (*AndreasUnterweger, Rieger & Betz, 2017*) including bees (*Lerman & Milam, 2016*; *Lerman et al., 2018*). Generally, higher mowing intensity is negatively associated with decreased abundances and diversity. Our rapid assessment offers support for the same effect of mowing practices during early spring in the Upper Midwestern USA on urban bee diversity and abundance. We found that the area of lawn that was not mowed was a key predictor in both bee abundance and richness while plant species richness only helped to explain bee species richness (glm results). The positive relationships between increased area corresponding to increased species abundance and richness, (i.e., "Species Area Relationship"), are well documented in the ecological literature (*Dengler, 2009*) and seem to apply to the patterns detected in urban

ecosystems as well (*Matthies et al., 2017*). The pattern of increased plant richness correlating with increased bee richness is consistent with the ecological patterns of "diversity begets diversity" where increased richness in one taxonomic group promotes richness in a closely associated group (e.g., when habitable or usable space is limited *Maynard et al., 2017*). From an applied perspective, if clusters of neighbors were to participate in No Mow May initiatives then bee species richness and abundance should consequently increase in these yards as a result of having a larger undisturbed contiguous area. The positive effect of plant species richness on bee species richness is consistent with the more heterogenous and diverse landscapes tending to provide increased niche space for hosting more species, another well documented ecological pattern (*Ebeling et al., 2008; Abbate et al., 2019*).

Bees are amongst the key insect groups that provide essential ecosystem services (*IPBES*, 2016; Noriega et al., 2018). While the agricultural value of bee's providing pollination ecosystem services has been thoroughly explored (*Hanley et al.*, 2015), their roles in providing these services in urban ecosystems remains poorly understood. It likely that bees also provide a valuable pollination ecosystem service in urban landscapes (*Normandin et al.*, 2017). Previous work has shown that if the conservation goal is protection of species (and consequently the ecosystem services they provide), then cities are likely to play essential roles as they can be home to as many if not more species than "natural" habitats (*Baldock et al.*, 2015).

The No Mow May initiative in the city of Appleton went beyond the reduction of mowing practices in the community. This initiative also started a community-wide discussion on best practices for pollinator conservation. Even though not all community members were participants in No Mow May, this city-wide initiative offered educational opportunities through social media platforms (http://www.facebook.com/pollenablers), traditional media interviews (television, radio and newspaper) and by word of mouth on the benefits of transforming lawns into pockets of urban habitat that can support and harbor native biodiversity. We aim to more accurately quantify how these educational efforts are being received by the city of Appleton in future years. We promoted best practices that have positive effects on our pollinator communities like the planting of native wildflowers (Pardee & Philpott, 2014), increasing wild bee nesting habitat (Harmon-Threatt, 2020) and reducing herbicide and pesticide use (Muratet & Fontaine, 2015; Aronson et al., 2017). As this initiative grows in the city, we aim to expand our education and outreach efforts so that a broader audience is reached and hopefully motivated to participate. Although we did not evaluate how widespread these practices are in Appleton, some of the city has now been exposed to educational opportunities needed to promote a more sustainable and pollinator friendly community. In general, communities tend to be aware of the importance of bees in urban ecosystems but lack education on how to better protect them (Wilson, Forister & Carril, 2017), or ways to participate in community initiatives (Bloom and Crowder, 2020).

In a "snapshot" study of this nature, the role of community involvement and buy-in was essential. From a study design perspective, we had the capacity to choose our sampling locations from over 400 sites around the city, allowing for a robust, standardized, and systematic sampling design. Due to logistical constraints, and the necessity for rapid inventory, we subsampled from five neighborhoods around the city. Our study enhanced

awareness of key ecological and conservation issues, improved the general public's understanding of urban ecosystems, provided community members the opportunity to participate in data collection all of which are common individual and programmatic outcomes of any community science project. We hope that our efforts have also enhanced trust and communication between the general public and the local scientific community which is can be a desirable community-level outcome of a project like No Mow May (Jordan, Ballard & Phillips, 2012). We anticipate that, with the resulting data, community involvement in development of pollinator protection policy at the city and regional level is a likely future direction, which is also a valuable outcome of community science (Adler, Green & Sekercioğlu, 2020). As an example, alderpersons are currently drafting city ordinance proposals to enhance pollinator habitat along community trails, new housing developments, electric line corridors and water management retention ponds. As many community science projects can attest, communities are interested in education and participation in the scientific process. No Mow May is an initiative that exemplifies the adaptability and interest of landowners in moving towards conservation practices that promote healthier and more resilient ecosystems.

Lawns are easily accessed urban spaces that can serve to protect native biodiversity. We suspect that for a city the size of Appleton (65 square kilometers) at least 100 acres (40 hectares) of lawn area can be managed to provide early season forage for native pollinators by engaging in initiatives like No Mow May. The notable higher abundance and richness in unmowed areas suggests that the very least, the resulting floral resources are attracting urban bees. Longitudinal studies are needed to track the temporal abundances of populations as our communities transform into more pollinator friendly landscapes. No Mow May might not be suitable for all urban ecosystems as much of North America enters the spring season earlier that the Upper Midwest, and thus this initiative might be better as No Mow March or No Mow April in warmer parts of the country. We also recognize that this rapid biodiversity assessment is a snapshot of what occurs seasonally in urban ecosystems. Describing the diversity patterns of bees in urban settings is a complex ecological story. While the effect of not mowing during the month of May is documented here, there are additional drivers (e.g., regional floral diversity, access to water and proper nesting substrate, lawn mowing frequency and intensity) and correlates of bee richness and abundances that should be carefully explored in future studies. Ongoing work seeks to investigate the longitudinal patterns of urban bee diversity in this region of the United States as well as a more detailed understanding of environmental attributes of urban greenspaces that can enhance pollinator activity and diversity (Anderson et al., 2017–2018, unpublished data). We aim to continue our sampling and outreach and education efforts by expanding this effort to the entire Fox Cities Region in 2021 and promote a state-wide No Mow May effort in subsequent years.

CONCLUSIONS

The effect of our No Mow May effort documented increases in both urban bee and floral abundances and diversity. We found that the area that remains not mowed was the strongest predictor of bee abundance and diversity, while floral species richness also contributed to explaining bee species diversity in mowed and unmowed areas in the city of Appleton. Based on our survey results, we found strong community enthusiasm regarding this initiative with the majority willing to continue this and other pollinator friendly practices in their homes and neighborhoods. In order to ensure that lawns can maximize pollinator biodiversity protection, and valuable cultural ecosystem services then we have to think critically about new norms for lawn maintenance which are more effective when implemented at the neighborhood and community levels (Nassauer, Wang & Dayrell, 2009). In our case, Appleton city residents' perceptions are often that well-manicured and low "weed" diversity lawns are preferable. However, from a conservation and ecological perspective these types of lawns may not be in line with the community biodiversity conservation values. One way to overcome this issue is by increasing community outreach and awareness about the importance of protecting urban bees and providing important foraging resources for them. Additionally, future research directions should aim to explore the city's aesthetic perceptions of mowed lawns relative to unmowed lawn alternatives, because this information can help shift public opinion, reinforce existing positive perceptions of flowering lawns and address the city's concerns about pollinator protection initiatives (Ramer et al., 2019).

ACKNOWLEDGEMENTS

We would like to thank the city of Appleton for allowing the No Mow May initiative, especially Alderpersons Schultz, Metzler, Martin, and Fenton for their support in writing the ordinance that allowed the community of Appleton to grow out their lawns. We also thank the following volunteers that contributed by helping sample neighbor's lawns and urban green spaces, Joan Ribbons, Beth Johnstone, Kim Grummer, Mario Seaman, Reiko Ramos, and 3 anonymous volunteers. We thank all Appletonians who participated in No Mow May, their efforts and interest has generated an informed community with a keen focus on pollinator protection. We appreciate the thorough input of Douglas Martin on previous drafts of this work. We also acknowledge that the city of Appleton is registered with the Xerces Society as a member of the Bee City USA program.

ADDITIONAL INFORMATION AND DECLARATIONS

Funding

The authors received no funding for this work.

Competing Interests

The authors declare there are no competing interests.

Author Contributions

• Israel Del Toro conceived and designed the experiments, performed the experiments, analyzed the data, prepared figures and/or tables, authored or reviewed drafts of the paper, and approved the final draft.

• Relena R. Ribbons conceived and designed the experiments, performed the experiments, authored or reviewed drafts of the paper, and approved the final draft.

Ethics

The following information was supplied relating to ethical approvals (i.e., approving body and any reference numbers):

The Lawrence University Institutional Review Board granted ethical approval to carry out the citizen surveys (IRB: 5_10_20_deltoro).

Data Availability

The following information was supplied regarding data availability:

The data are available in the Supplementary Files.

Supplemental Information

Supplemental information for this article can be found online at http://dx.doi.org/10.7717/ peerj.10021#supplemental-information.

REFERENCES

- Abbate A, Campbell JW, Kimmel CB, Kern WH. 2019. Urban development decreases bee abundance and diversity within coastal dune systems. *Global Ecology and Conservation* 20:e00711 DOI 10.1016/j.gecco.2019.e00711.
- Adler FR, Green AM, Şekercioğlu ÇH. 2020. Citizen science in ecology: a place for humans in nature. *Annals of the New York Academy of Sciences* 1–13 DOI 10.1111/nyas.14340.
- AndreasUnterweger P, Rieger C, Betz O. 2017. The influence of urban lawn mowing regimes on diversity of Heteroptera (Hemiptera). *HETEROPTERON Heft* 48:7–21 DOI 10.15496/publikation-16026.
- Aronson MFJ, Lepczyk CA, Evans KL, Goddard MA, Lerman SB, MacIvor JS, Nilon CH, Vargo T. 2017. Biodiversity in the city: key challenges for urban green space management. *Frontiers in Ecology and the Environment* 15:189–196 DOI 10.1002/fee.1480.
- Baldock KCR, Goddard MA, Hicks DM, Kunin WE, Mitschunas N, Morse H, Osgathorpe LM, Potts SG, Robertson KM, Scott AV, Staniczenko PPA, Stone GN, Vaughan IP, Memmott J. 2019. A systems approach reveals urban pollinator hotspots and conservation opportunities. *Nature Ecology and Evolution* 3:363–373 DOI 10.1038/s41559-018-0769-y.
- Baldock KCR, Goddard MA, Hicks DM, Kunin WE, Mitschunas N, Osgathorpe LM, Potts SG, Robertson KM, Scott AV, Stone GN, Vaughan IP, Memmott J. 2015.
 Where is the UK's pollinator biodiversity? The importance of urban areas for flowervisiting insects. *Proceedings of the Royal Society B: Biological Sciences* 282:20142849 DOI 10.1098/rspb.2014.2849.
- Bloom EH, Crowder DW. 2020. Promoting Data Collection in Pollinator Citizen Science Projects. *Citizen Science: Theory and Practice* 5(1):3 DOI 10.5334/cstp.217.

- Cardoso P, Barton PS, Birkhofer K, Chichorro F, Deacon C, Fartmann T, Fukushima CS, Gaigher R, Habel JC, Hallmann CA, Hill MJ, Hochkirch A, Kwak ML, Mammola S, Ari Noriega J, Orfinger AB, Pedraza F, Pryke JS, Roque FO, Settele J, Simaika JP, Stork NE, Suhling F, Vorster C, Samways MJ. 2020. Scientists' warning to humanity on insect extinctions. *Biological Conservation* 242:108426 DOI 10.1016/j.biocon.2020.108426.
- **Dengler J. 2009.** Which function describes the species–area relationship best? A review and empirical evaluation. *Journal of Biogeography* **36**:728–744 DOI 10.1111/j.1365-2699.2008.02038.x.
- Ebeling A, Klein AM, Schumacher J, Weisser WW, Tscharntke T. 2008. How does plant richness affect pollinator richness and temporal stability of flower visits?. *Oikos* 117(12):1808–1815 DOI 10.1111/j.1600-0706.2008.16819.x.
- **Elmqvist T, Zipperer WC, Güneralp B. 2016.** Urbanization, habitat loss and biodiversity decline. Solution pathways to break the cycle. In: *Routledge handbook of urbanization and global environmental change*. London and New York: Routeledge, Taylor and Francis Group.
- Fetridge ED, Ascher JS, Langellotto GA. 2008. The Bee Fauna of residential gardens in a Suburb of New York City (Hymenoptera: Apoidea). *Annals of the Entomological Society of America* 101(6):1067–1077 DOI 10.1603/0013-8746-101.6.1067.
- **Gibbs J, Ascher JS, Rightmyer MG, Isaacs R. 2017.** The bees of Michigan (Hymenoptera: Apoidea: Anthophila), with notes on distribution, taxonomy, pollination, and natural history. *Zootaxa* **4352(1)**:777–780 DOI 10.11646/zootaxa.4352.1.1.
- Hall DM, Camilo GR, Tonietto RK, Ollerton J, Ahrné K, Arduser M, Ascher JS, Baldock KCR, Fowler R, Frankie G, Goulson D, Gunnarsson B, Hanley ME, Jackson JI, Langellotto G, Lowenstein D, Minor ES, Philpott SM, Potts SG, Sirohi MH, Spevak EM, Stone GN, Threlfall CG. 2017. The city as a refuge for insect pollinators. *Conservation Biology* 31(1):24–29 DOI 10.1111/cobi.12840.
- Hall DM, Steiner R. 2019. Insect pollinator conservation policy innovations: lessons for lawmakers. *Environmental Science and Policy* 93:118–128 DOI 10.1016/j.envsci.2018.12.026.
- Hanley N, Breeze TD, Ellis C, Goulson D. 2015. Measuring the economic value of pollination services: principles, evidence and knowledge gaps. *Ecosystem Services* 14:124–132 DOI 10.1016/j.ecoser.2014.09.013.
- Harmon-Threatt A. 2020. Influence of nesting characteristics on health of wild bee communities. *Annual Review of Entomology* 65:39–56 DOI 10.1146/annurev-ento-011019-024955.
- Jordan RC, Ballard HL, Phillips TB. 2012. Key issues and new approaches for evaluating citizen-science learning outcomes. *Frontiers in Ecology and the Environment* 10(6):307–309 DOI 10.1890/110280.
- Kahle D, Wickham H. 2013. ggmap: spatial visualization with ggplot2. *R Journal* 5:1:144–161 DOI 10.32614/rj-2013-014.
- Lerman SB, Contosta AR, Milam J, Bang C. 2018. To mow or to mow less: lawn mowing frequency affects bee abundance and diversity in suburban yards. *Biological Conservation* 221:160–174 DOI 10.1016/j.biocon.2018.01.025.

- Lerman SB, Milam J. 2016. Bee fauna and floral abundance within lawn-dominated suburban yards in Springfield, MA. *Annals of the Entomological Society of America* 109(5):713–723 DOI 10.1093/aesa/saw043.
- Lowenstein DM, Matteson KC, Minor ES. 2015. Diversity of wild bees supports pollination services in an urbanized landscape. *Oecologia* 179:811–821 DOI 10.1007/s00442-015-3389-0.
- MacIvor JS, Cabral JM, Packer L. 2014. Pollen specialization by solitary bees in an urban landscape. *Urban Ecosystems* 17:139–147 DOI 10.1007/s11252-013-0321-4.
- Matthies SA, Rüter S, Schaarschmidt F, Prasse R. 2017. Determinants of species richness within and across taxonomic groups in urban green spaces. *Urban Ecosystems* 20:897–909 DOI 10.1007/s11252-017-0642-9.
- Maynard DS, Bradford MA, Lindner DL, Van Diepen LTA, Frey SD, Glaeser JA, Crowther TW. 2017. Diversity begets diversity in competition for space. *Nature Ecology and Evolution* 1:0156 DOI 10.1038/s41559-017-0156.
- Milesi C, Running SW, Elvidge CD, Dietz JB, Tuttle BT, Nemani RR. 2005. Mapping and modeling the biogeochemical cycling of turf grasses in the United States. *Environmental Management* 36:426–438 DOI 10.1007/s00267-004-0316-2.
- Muratet A, Fontaine B. 2015. Contrasting impacts of pesticides on butterflies and bumblebees in private gardens in France. *Biological Conservation* 182:148–154 DOI 10.1016/j.biocon.2014.11.045.
- Nassauer JI, Wang Z, Dayrell E. 2009. What will the neighbors think? Cultural norms and ecological design. *Landscape and Urban Planning* **92(3–4)**:282–292 DOI 10.1016/j.landurbplan.2009.05.010.
- Noriega JA, Hortal J, Azcárate FM, Berg MP, Bonada N, Briones MJI, DelToro I, Goulson D, Ibanez S, Landis DA, Moretti M, Potts SG, Slade EM, Stout JC, Ulyshen MD, Wackers FL, Woodcock BA, Santos AMC. 2018. Research trends in ecosystem services provided by insects. *Basic and Applied Ecology* 26:8–23 DOI 10.1016/j.baae.2017.09.006.
- Normandin É, Vereecken NJ, Buddle CM, Fournier V. 2017. Taxonomic and functional trait diversity of wild bees in different urban settings. *PeerJ* 5:e3051 DOI 10.7717/peerj.3051.
- Pardee GL, Philpott SM. 2014. Native plants are the bee's knees: local and landscape predictors of bee richness and abundance in backyard gardens. *Urban Ecosystems* 17:641–659 DOI 10.1007/s11252-014-0349-0.
- **PBES I. 2016.** The assessment report on pollinators, pollination and food production. DOI 10.1109/22.989993.

Plantlife. 2020. Plantlife. Available at https://www.plantlife.org.uk/uk.

- Prather CM, Pelini SL, Laws A, Rivest E, Woltz M, Bloch CP, DelToro I, Ho C-K, Kominoski J, Newbold TAS, Parsons S, Joern A. 2013. Invertebrates, ecosystem services and climate change. *Biological Reviews* 88(2):327–348 DOI 10.1111/brv.12002.
- **R Development Core Team R. 2014.** R: a language and environment for statistical computing. R Foundation for Statistical Computing, 409 DOI 10.1007/978-3-540-74686-7.

- Ramer H, Nelson KC, Spivak M, Watkins E, Wolfin J, Pulscher ML. 2019. Exploring park visitor perceptions of 'flowering bee lawns' in neighborhood parks in Minneapolis, MN, US. *Landscape and Urban Planning* 189:117–128 DOI 10.1016/j.landurbplan.2019.04.015.
- Shochat E, Lerman SB, Anderies JM, Warren PS, Faeth SH, Nilon CH. 2010. Invasion, competition, and biodiversity loss in urban ecosystems. *BioScience* 60(3):199–208 DOI 10.1525/bio.2010.60.3.6.
- **Venables W, Ripley B. 2002.** MASS: R Package. *Modern Applied Statistics with S.* New York.
- Wastian L, Unterweger PA, Betz O. 2016. Influence of the reduction of urban lawn mowing on wild bee diversity (Hymenoptera, Apoidea). *Journal of Hymenoptera Research* DOI 10.3897/jhr.49.7929.
- Wenzel A, Grass I, Belavadi VV, Tscharntke T. 2020. How urbanization is driving pollinator diversity and pollination –a systematic review. In: *Biological Conservation*. New York: Springer DOI 10.1016/j.biocon.2019.108321.
- Williams PH, Thorp RW, Richardson LL, Colla SR. 2014. Bumble Bees of North America: an identification guide. Princeton: Princeton University Press.
- Wilson CJ, Jamieson MA. 2019. The effects of urbanization on bee communities depends on floral resource availability and bee functional traits. *PLOS ONE* DOI 10.1371/journal.pone.0225852.
- Wilson JS, Carril OJ. 2015. *The bees in your backyard*. Princeton: Princeton University Press.
- Wilson JS, Forister ML, Carril OM. 2017. Interest exceeds understanding in public support of bee conservation. *Frontiers in Ecology and the Environment* 15(8):460–466 DOI 10.1002/fee.1531.
- **Wolf AT, Ascher JS. 2008.** BEES of wisconsin (Hymenoptera: apoidea: Anthophila). *Great Lakes Entomologist* **41**:129–162.
- Zattara EE, Aizen MA. 2019. Global bee decline. *bioRxiv* preprint DOI 10.1101/869784.